2020 W UMBC ALUMNI INFORMATION: BY THE NUMBERS

UMBC ALUMNI

Total Number of Alumni: 83.360* Graduates of the Last Decade (2011-2020): 27,719 (33%) Alumni by Decade:

1970s	5,464	7%
1980s	9,665	12%
1990s	17,031	20%
2000s	21,149	25%
2010s	28,199	34%
2020s	1,852	2%

Undergraduate Degrees: 86%

Graduate Degrees: 19%

More Than One UMBC Degree: 16%

Alumni by Gender:

Female	52%
Male	48%
Non-binary	<1%

Alumni by Race/Ethnicity:

Caucasian - 62%

Asian or	Pacific	Islander -	17%
----------	---------	------------	-----

Underrepresented Minorities - 17%

Black/African American - 14%

Hispanic - 3%

Native American - <1%

Other/Not Disclosed - 4%

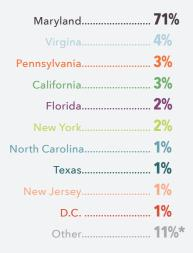
* inc. over 1,500 who attended UMBC at the USG (Universities at Shady Grove) campus.

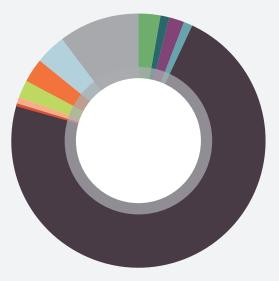
CONTACT INFORMATION

UMBC Alumni Website alumni.umbc.edu **UMBC** Website umbc.edu **UMBC News Website** news.umbc.edu **UMBC** Magazine magazine.umbc.edu Support UMBC giving.umbc.edu G Facebook facebook.com/UMBCAlumni LinkedIn **UMBC** Alumni Network Flickr flickr.com/umbcalumni Instagram @UMBClife **Snapchat** @UMBClife Twitter @UMBC UMBC Office of Alumni Engagement Administration Building, 7th Floor 1000 Hilltop Circle Baltimore, MD 21250 410-455-ALUM |alum@umbc.edu

ALUMNI DEMOGRAPHICS

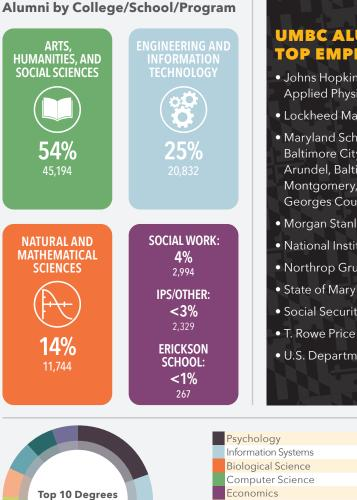
Geographic Distribution (largest concentration of alumni by state)





*Does not include alumni living abroad

by Major



UMBC ALUMNI TOP EMPLOYERS

- Johns Hopkins University Applied Physics Laboratory
- Lockheed Martin
- Maryland School Districts: Baltimore City, Anne Arundel, Baltimore, Howard, Montgomery, and Prince **Georges County**
- Morgan Stanley
- National Institutes of Health
- Northrop Grumman
- State of Maryland
- Social Security Administration
- U.S. Department of Defense

Psychology	8,934
Information Systems	7,415
Biological Science	6,427
Computer Science	5,595
Economics	3,049
Social Work	2,994
Political Science	2,981
History	2,812
English	2,667
Mechanical Engineering	2,446

For the purposes of this report, alumni are counted once under school affiliation and by decade using their first degree/major.

2020 WUMBC UNIVERSITY INFORMATION: BY THE NUMBERS

STUDENT DEMOGRAPHICS

Total enrollment - 13,497 Undergraduate - 10,932 Graduate - 2,565 Full time - 10,436 Part time - 3,061 Male - 7,235 Female - 6,262 Non-binary - 75 Students at Shady Grove - 472 Undergraduates

Undergraduate Enrollment by Race/Ethnicity:

Caucasian - 38% Asian or Pacific Islander - 20% Underrepresented Minorities - 27% Black/African American - 19% Hispanic - 8% Native American - <1% Multi-Racial/Ethnic - 5% International - 8% Other/Not Disclosed - 2%

2020 - 21 Tuition and Fees:

MD resident undergrad	\$9,420
Non-resident undergrad	\$25,054
MD resident graduate	\$698 per cr hr
Non-resident graduate	\$1,171 per cr hr

ACADEMIC PROGRAMS

Undergraduate

55 majors, 71 minors, and 36 certificate programs in the physical and biological sciences, social and behavioral sciences, engineering, mathematics, information technology, humanities, and visual and performing arts.

Graduate

38 master's degree programs, 25 doctoral degree programs, and 30 post-baccalaureate certificates in education, engineering, imaging and digital arts, information technology, gerontology, life sciences, psychology, public policy, and others.

10 undergraduate and graduate programs are offered at the Universities at Shady Grove, located in Rockville, MD.



GENERAL UMBC

Faculty Full time - 741 | Part time - 688

Staff Full time - 1,303 | Part time - 380

Alumni Employed by UMBC – 732 incl. full- and part-time faculty and staff

in addition to graduate assistants UMBC's Facilities Management

staff maintains 70 university buildings on 512 acres of grounds and provides service to nearly 3.7 million gross square feet of space.



BWTECH@UMBC - RESEARCH & TECHNOLOGY PARK

A 71-acre research and technology community at UMBC, bwtech@UMBC offers more than 500,000 square feet of office and laboratory space. It is home to more than 130 technology and life sciences companies and research groups at all stages of development. bwtech@UMBC offers collaboration with university faculty and students and enjoys a strategic and convenient location, close to downtown Baltimore, BWI Thurgood Marshall Airport, and Washington, D.C. Its annual economic impact on the state is estimated to be over \$500 million.

RETRIEVER ATHLETICS

UMBC has 17 NCAA, Division I teams



Baseball (M) Basketball (M, W) Cross Country (M, W) Lacrosse (M, W) Soccer (M, W) Softball (W) Swimming & Diving (M, W) Indoor Track & Field (M, W) Outdoor Track & Field (M, W) Volleyball (W)



Alumni demographic data was obtained from the UMBC alumni database and is current as of 7/30/20. This data excludes deceased, lost, and duplicate records. Student and campus demographic data is current as of 12/15/20 and was obtained from the Offices of Institutional Research, Analysis & Decision Support, Admissions, Residential Life, and Human Resources.